Create new application 5-stage process

Applicable for these F&B settings

- 1. Bakery
- 2. Brand Chain
- 3. Café
- 4. Dessert
- 5. F&B on Digital Platform(s)
- 6. Food Court
- 7. Institutional Caterer (Stall Concept)
- 8. Kiosk
- 9. Quick Service Restaurant/Fast Food
- 10. Restaurant

5 stages:

- Application details
- Reports
- Approved Menu Item
- Agreement & Publicity
- Healthier Menus / Artwork

If you see this pop-up, select "Enable Content" to view the YouTube videos.

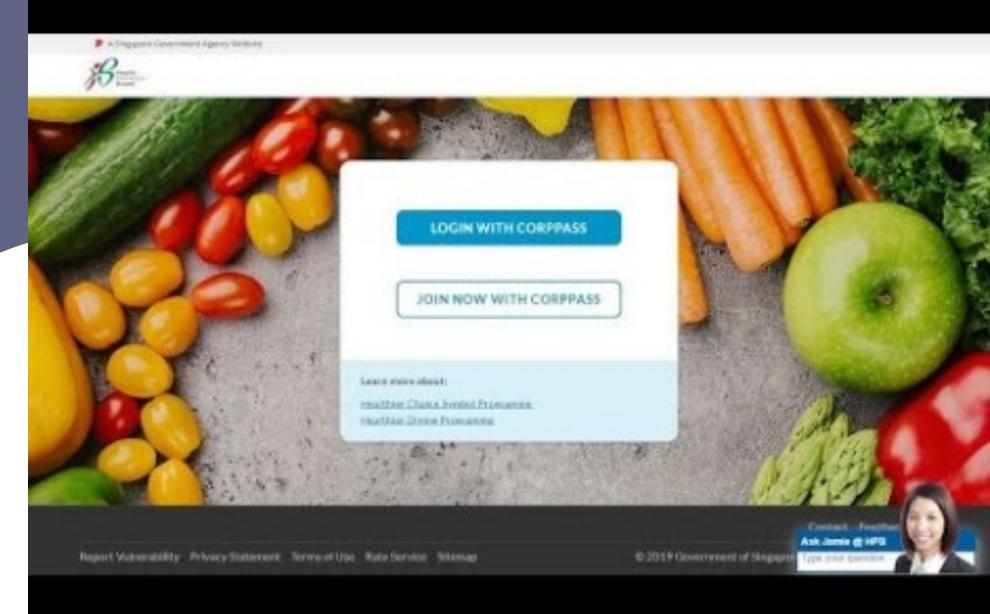
Table of Contents

No.	Item	Slide Page No.
1	How to add a new HDP Application	3
2	Stage 1: Application Details	4
3	Save as draft, Returning to work on HDP draft	5
4	To Amend Application details	6
5	Stage 2: Reports	7
6	Stage 3: Approved Menu Item	8
7	Stage 4: Agreement & Publicity	9
8	Stage 5: Healthier Menus / Artwork	10
9	To Amend Artwork	11
10	Artwork Approved, Application Completed	12

Create new application



Stage 1: Application Details



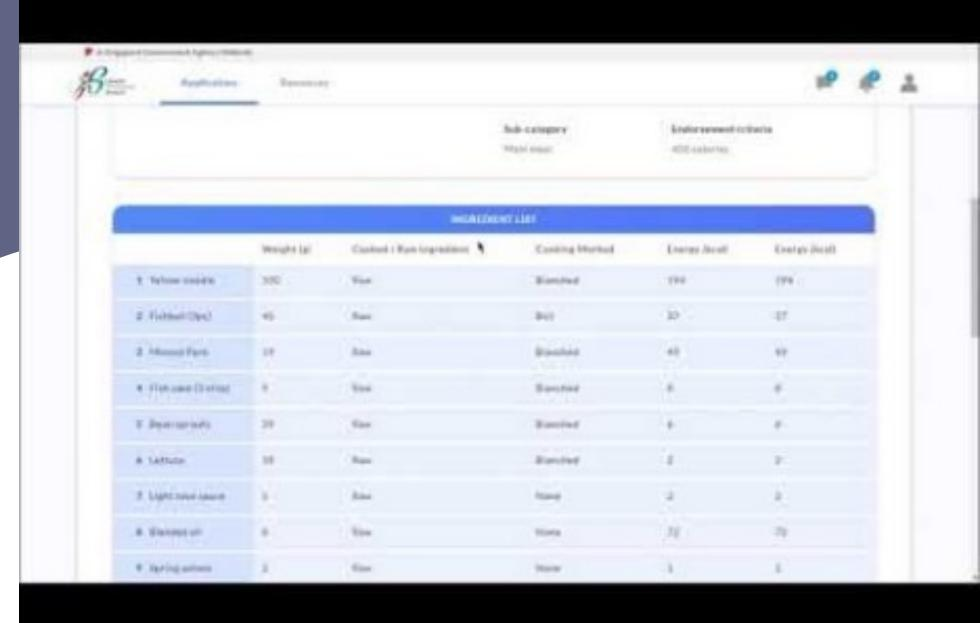
Save as draft, Returning to work on HDP draft



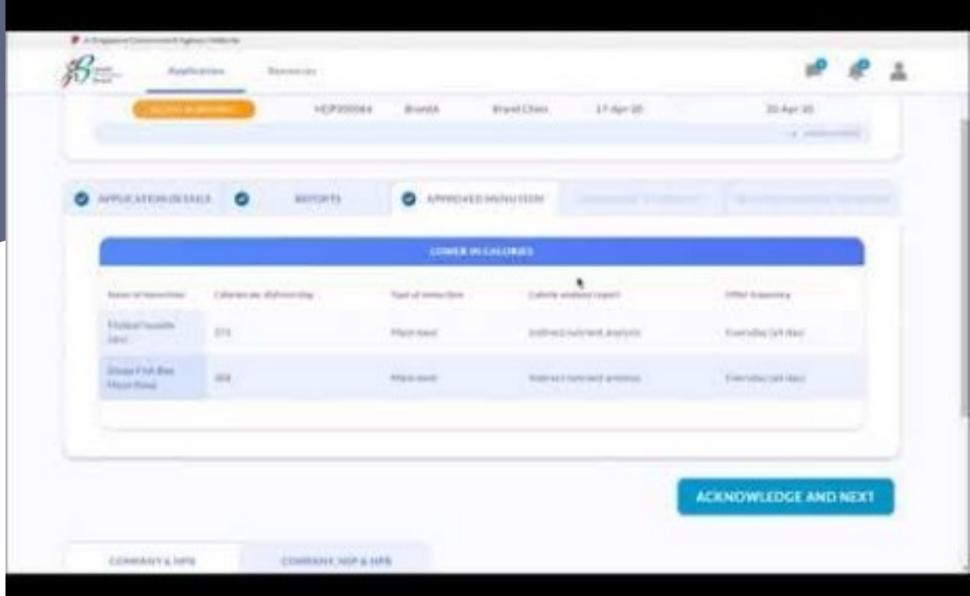
To Amend Application details



Stage 2: Reports

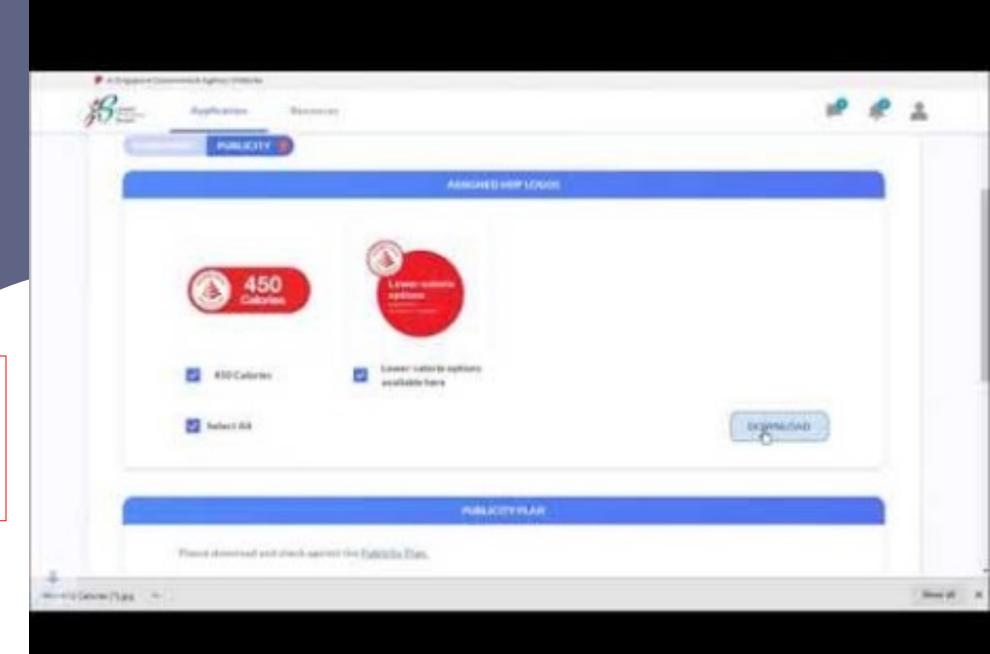


Stage 3: Approved Men Item



Stage 4: Agreement & Publicity

Please finalise and submit Publicity Plans within 6 months



Stage 5: Healthier Menus/ Artwork

Please submit your artwork within 6 months



To Amend Artwork



Artwork
Approved,
Application
Completed

